

Exploring the Distribution and Therapeutic Potential of Medicinal Plants: Nature's Pharmacy for Disease Treatment

¹Cletus Anes Ukwubile and ²Semen Ibrahim Gangpete

¹Department of Pharmacognosy, Faculty of Pharmacy, University of Maiduguri, Borno State, Nigeria ²Department of Biology, Faculty of Life Sciences, University of Maiduguri, Borno State, Nigeria

ABSTRACT

Asian Journal of

AJBS Biological Sciences

> Background and Objective: Various indigenous plants are used in traditional medicine to treat ailments like malaria, infections and digestive disorders. Common plants are valued for their antimicrobial and antiinflammatory properties. This study presents an ethnobotanical survey of the flora and medicinal plants on the University of Maiduguri Campus, Nigeria, focusing on their diversity, distribution and ethnomedicinal uses. Materials and Methods: This cross-sectional survey at the University of Maiduguri Campus, Nigeria, used purposive and snowball sampling to recruit participants knowledgeable in traditional medicine. Data collection involved structured interviews, field observations and plant sample collection. Descriptive statistics summarized participant demographics and plant usage, while Chi-square tests assessed associations between demographics and usage patterns. Analysis was conducted using SPSS with a significance level of p<0.05. **Results:** The survey identified a wide variety of medicinal plants, with the family Fabaceae exhibiting the highest occurrence (54.12%), followed by Asteraceae (23.01%) and Anacardiaceae (12.11%). Among the plant types, herbs were the most abundant, followed by trees and shrubs. The medicinal properties of these plants were diverse, with a notable emphasis on their anticancer properties, which were the most common, followed by antimalarial applications. The study also highlighted conservation concerns, with 8% of the identified species being endangered, including Detarium microcarpum. This survey underscores the importance of documenting and preserving the ethnobotanical knowledge of the region, particularly considering the potential therapeutic applications and the risk of biodiversity loss. Conclusion: The findings provide valuable insights into medicinal plant usage on the University of Maiduguri Campus, highlighting plant diversity and traditional applications. This documentation aids in understanding local ethnobotanical knowledge and supports future conservation.

KEYWORDS

Medicinal flora, traditional healing, herbal remedies, plant conservation, cancer therapeutics

Copyright © 2025 Ukwubile and Gangpete. This is an open-access article distributed under the Creative Commons Attribution License, which permits unrestricted use, distribution and reproduction in any medium, provided the original work is properly cited.

INTRODUCTION

The University of Maiduguri, located in Northeastern Nigeria, serves as a hub of educational and cultural diversity, hosting a community that integrates traditional knowledge and modern science.



Ethnobotanical knowledge has been passed down through generations, highlighting the importance of plants in traditional healing systems. Nigeria, rich in biodiversity, is home to numerous plant species known for their therapeutic properties. Among these, members of families such as Fabaceae, Asteraceae and Anacardiaceae are commonly utilized for treating ailments ranging from infectious diseases to chronic conditions¹⁻⁴. The reliance on these plants is particularly significant in rural and semi-urban settings, where access to conventional healthcare may be limited. Research on the local use of medicinal plants not only preserves indigenous knowledge but also provides insights into the pharmacological potential of these species. Documenting plants used for treating various diseases can lead to the identification of promising candidates for drug development, particularly in the realm of anticancer therapies.

Medicinal plants have long been an essential component of traditional healthcare systems around the world, serving as primary sources of therapeutic agents for treating a diverse range of ailments¹. Their importance is especially evident in many developing regions, such as Sub-Saharan Africa, where access to modern healthcare facilities and pharmaceuticals may be limited. In such areas, indigenous communities rely heavily on plant-based remedies to manage diseases such as malaria, cancer, diabetes and various infectious and inflammatory conditions. These plants often contain bioactive compounds that have inspired the development of modern drugs, underscoring their relevance to both traditional medicine and contemporary pharmacological research².

Nigeria, one of the most biologically diverse countries in Africa, is home to a rich array of medicinal plants and possesses a wealth of traditional knowledge related to their use. However, much of this knowledge is transmitted orally across generations, which makes it vulnerable to loss as a result of cultural shifts, urbanization, deforestation and other environmental pressures. The Northeastern Region of Nigeria, including Borno State, is a repository of various plant species with significant medicinal properties. However, ongoing challenges like desertification, armed conflicts and climate change threaten this biodiversity, creating an urgent need for systematic documentation of plant species and their uses.

Ethnobotanical surveys are critical in this context, as they help document the medicinal plants and the associated traditional knowledge before it is lost. Such surveys provide valuable insights into the cultural importance of these plants and can guide the conservation of species at risk of extinction³. Additionally, they can serve as a basis for scientific validation of traditional uses and potential pharmaceutical exploration. By identifying plants with significant medicinal properties, researchers can focus on species that may yield new, effective therapeutic agents. Despite its rich plant diversity, there is limited documentation of the medicinal plants on the campus and their potential uses. While some studies have been conducted in other parts of Nigeria, the ethnobotanical data specific to this region remain scarce, representing a significant research gap by Abd El-Ghani⁴.

Although previous studies have explored medicinal plant use in various parts of Nigeria, there is a lack of comprehensive ethnobotanical surveys specific to the northeastern region, particularly within the University of Maiduguri campus. This gap in knowledge limits the ability to effectively document and preserve the traditional medicinal practices of local communities, as well as to identify plant species with potential for pharmacological research⁵. Additionally, there is limited data on the conservation status of medicinal plants in this region, making it difficult to prioritize efforts to protect endangered species. By addressing these gaps, this study aimed to provide a detailed record of the medicinal plants in the area, their uses and their conservation status, which could be valuable for future pharmacological studies, conservation strategies and sustainable use of plant resources. Thus, the primary objective of this study is to conduct an ethnobotanical survey of the medicinal plants on the University of Maiduguri campus, Nigeria, to identify the diversity, traditional uses and conservation status of these plants. The study seeks to: Document the diversity of medicinal plants on the campus, focusing on their distribution among

different families, assess the types of plant life forms present (herbs, trees, shrubs) and their relative abundance, identify medicinal plants used for treating specific health conditions, such as cancer and malaria, to highlight their ethnomedicinal significance and determine the conservation status of the recorded species, particularly those at risk of extinction, to inform future conservation efforts.

By filling the existing research gap, this study aims to contribute to the documentation of medicinal plants on the Campus, preservation of ethnobotanical knowledge and support the sustainable management of medicinal plant resources in the University of Maiduguri Campus, Nigeria.

MATERIALS AND METHODS

Study area: The ethnobotanical survey was conducted on the campus of the University of Maiduguri, located in Maiduguri, Borno State, Northeastern Nigeria. The university campus is characterized by a semi-arid climate, with a distinct wet season (June to October, 2023) and dry season (November 2023 to May 2024). The vegetation in this region consists mainly of savannah and semi-desert species, with a diverse range of herbs, shrubs and trees. This environment provides a suitable habitat for a variety of medicinal plants, which are used by local communities for traditional healthcare practices.

Survey design: The study employed a cross-sectional ethnobotanical survey design, aimed at documenting the medicinal plant species present on the university campus and gathering information on their uses from local informants. The survey was conducted from December, 2023 to November, 2024, covering different parts of the campus, including open fields, wooded areas and riparian zones along watercourses. The campus was divided into zones and plant species were sampled systematically within each zone to ensure comprehensive coverage of the area⁶.

Data collection

Plant sampling and identification: Plant specimens (seventy-six) were collected using a systematic random sampling method. In each zone, plots of 10×10 m were demarcated and within these plots, all visible medicinal plants were recorded. A minimum of three plots were surveyed in each zone to account for plant diversity. Fresh samples, including leaves, stems, flowers and fruits, were collected for identification. Digital photographs of the plants were taken to aid in identification and future reference⁷. Plant identification was carried out using local herbarium resources and reference books, as well as consultations with taxonomists at the Department of Biological Sciences, University of Maiduguri. Identification was confirmed using standard botanical keys and compared with herbarium specimens at the Department of Pharmacognosy, Faculty of Pharmacy, University of Maiduguri, Nigeria.

Ethnobotanical data collection: Ethnobotanical data were collected through semi-structured interviews and focus group discussions with local informants, including traditional healers, herbalists and elders from nearby communities who possess knowledge of medicinal plants. A total of twenty informants were selected using a purposive sampling method based on their knowledge and experience in traditional medicine. Interviews were conducted in the Hausa and Kanuri languages, with translation into English as needed. Informants were asked about the local names, parts used, methods of preparation and medicinal uses of each plant species. Special attention was given to plants used for treating conditions such as cancer, malaria and other prevalent diseases in the area. The conservation status of the plants, including whether they were considered endangered or overharvested, was also discussed with the informants.

Voucher specimen preparation: For each identified plant species, voucher specimens were prepared following standard herbarium procedures. The specimens were pressed, dried and mounted on herbarium sheets and labeled with information including the plant name, family, locality, date of collection and collector's name. The prepared voucher specimens were deposited in the herbarium of the Department of Pharmacognosy, University of Maiduguri, for future reference.

Data analysis

Quantitative analysis: The relative frequency of occurrence (RFO) of each plant family was calculated as a percentage of the total number of recorded species⁸. The formula used for RFO is:

 $RFO = \frac{Number of a species in a family}{Total number of species recorded} \times 100$

The abundance of different life forms (herbs, trees and shrubs) was determined by calculating their percentage occurrence relative to the total plant species documented.

Ethnobotanical use value: The use value (UV) of each medicinal plant was calculated to determine the significance of each species in traditional medicine⁹. The UV was calculated using the formula:

$$UV = \frac{\Sigma Ui}{N}$$

where, UV is the use value of plants, Σ Ui is the number of uses mentioned by each informant for a given species and N is the total number of informants. Plants with the highest use values were considered the most important in the local ethnomedicinal context.

Conservation status assessment: The conservation status of each recorded species was evaluated using informant responses and cross-referenced with the International Union for Conservation of Nature (IUCN) Red List and Relevant Regional Conservation Lists. Species identified as endangered or vulnerable by local informants were cross-checked with existing conservation data to validate their status⁸.

Statistical analysis: Data obtained were expressed in percentages of the total number of plants surveyed within the campus.

Ethical consideration: Not applicable because no humans or animals were experimented upon. Approval was granted to embark on a field trip with students on course code: PCG 599.

RESULTS

Plant species and uses: From the study, the herbs were more in number (50%) followed by the trees (27%) and shrubs (20%) and others were 3% (Fig. 1a). The anticancer plants were more in number (Fig. 1b).

Plant distribution according to mode of preparations: The study showed that most plants surveyed were prepared for medicinal use by a decoction of leaves, roots and stembarks of herbs, trees and shrubs, for certain diseases. Most of the plants' roots are prepared for medicinal use by infusion unlike other morphological parts (Fig. 2).

Medicinal plants and flora distribution: Table 1 shows 75 plants from various species and families and the conservation status of various medicinal plants identified in the ethnobotanical survey on the University of Maiduguri campus. The family Fabaceae was the highest in number with more species (Fig. 3). The conservation status categories typically include least concern (LC), near threatened (NT), vulnerable (VU), endangered (EN) and critically endangered (CR) according to the International Union for Conservation of Nature (IUCN) Red List.

Plants distribution: The chart (Fig. 3) illustrates the percentage of occurrence for each family, with Fabaceae having the highest representation at 54.12%, followed by Asteraceae and Anacardiaceae. This visualization effectively highlights the diversity and prevalence of different plant families in the survey.

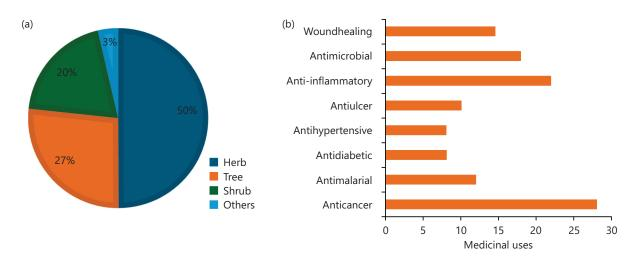


Fig. 1(a-b): Distribution of plants, (a) Forms and (b) Medicinal uses (%)

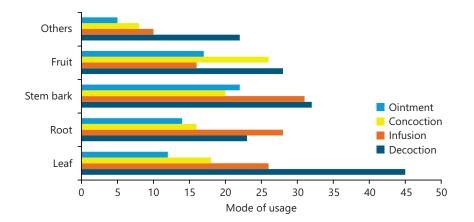


Fig. 2: Morphological parts and their modes of preparation x-axis: %

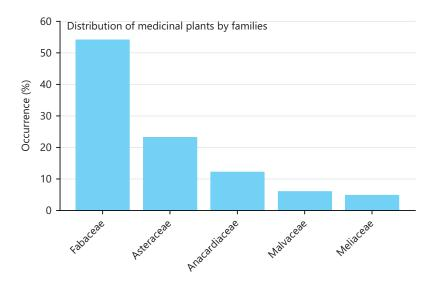


Fig. 3: Distribution of plants according to the highest families

Relative use of the surveyed plants: Table 2 shows the relative frequency of occurrence (RFO), use value (UV), informant consensus factor (ICF) and fidelity level (FL) for the medicinal plants in the survey. From the results, *Detarium microcarpum* has the highest RFO, UV, ICF and FL.

Table 1: Medicinal plants distribution on University of Maiduguri Campus	of Maiduguri Campus			
Plant Species	Family	Status	Major use	Voucher number
Ficus nymphaeifolia Mill.	Moraceae	ΓC	Typhoid fever, infection, diarrhea	UMM/FPH/MOA/004
Azadirachta indica A. Juss.	Meliaceae	ГC	Cancer, fevers, antimicrobial	UMM/FPH/MEA/001
Detarium microcarpum Guill. & Perr.	Fabaceae	EN	Cancer, antioxidant, wound healing	UMM/FPH/FAA/009
Ziziphus mauritiana	Rhamnaceae	NT	Hepatoprotective, cancer, diabetes	UMM/FPH/RAN/003
Adansonia digitata L.	Malvaceae	NT	Antioxidant, ulcer	UMM/FPH/MAV/001
Khaya senegalensis	Meliaceae	νυ	Fevers, inflammation	UMM/FPH/MEA/002
Ceratonia siliqua L.	Fabaceae	EN	Fevers, infection	UMM/FPH/FAA/013
Albizia lebbeck (L.) Benth.	Fabaceae	NT	Cancer, fever	UMM/FPH/FAA/012
Terminalia arjuna (Roxb. ex-DC.) Wight & Arn.	Combretaceae	CR	Cancer, inflammation	UMM/FPH/COB/004
Ficus religiosa L.	Moraceae	NT	Typhoid fever, infections, malaria,	UMM/FPH/MOA/003
Gossypium herbaceum L.	Malvaceae	NT	Inflammation	UMM/FPH/MAV/010
Gossypium hirsutum L.	Malvaceae	NT	Inflammation, cancers, fevers	UMM/FPH/MAV/014
<i>Leucas urticifolia</i> (Vahl.) Sm	Lamiaceae	ГC	Cancer, diabetes and wound healing	UMM/FPH/LAA/011
Leucas martinicensis (Jacq.) R.Br	Lamiaceae	EN	Cancer, cough, fever	UMM/FPH/LAA/012
Spigelia anthelmia L.	Asteraceae	NT	Worms, eczema, cancer	UMM/FPH/ASR/008
Senna obtusifolia (L.) H.S. Irwin & Barneby	Fabaceae	ГC	Fever, ulcer, cancer	UMM/FPH/FAA/018
Senna tora (L.) Roxb.	Fabaceae	ГC	Fever, cancer, antiviral	UMM/FPH/FAA/005
Hyphaene thebaica (L.) Mart.	Arecaceae	EN	Hypertension, ulcer, sexual stimulant	UMM/FPH/ARC/001
<i>Brahea armata S</i> . Watson	Arecaceae	NT	Purgative, cancer, diabetes	UMM/FPH/ARC/005
Ficus retusa L.	Moraceae	٨U	Typhoid, pains, inflammation, dysentery	UMM/FPH/MAO/006
Ficus microcarpa L.f.	Moraceae	ΓC	Hyperlipidemia, hepatoprotective	UMM/FPH/MAO/007
<i>Monoon longifolium</i> (Sonn.) B.Xue	Annonaceae	٨U	Cancer, diabetes, fevers, convulsion	UMM/FPH/ANO/001
Annona senegalensis Pers.	Annonaceae	EN	Cancer, inflammation, pains, fevers	UMM/FPH/ANO/003
Ziziphus jujuba Mill	Rhamnaceae	ΓC	Hepatoprotective, diabetes, ulcer	UMM/FPH/RAN/018
Ziziphus lotus Lam.	Rhamnaceae	EN	Hepatoprotective, cancer, fever, wound healing	UMM/FPH/RAN/008

Family Status Major use or Lam. Rhamacaze LC Wound healing, antiviral, diarrhea L or Lam. Rhamacaze LC Wound healing, antiviral, diarrhea L of Pas Apocynaceae LC Wound healing, antiviral, diarrhea L of Pas Apocynaceae L Concer, heaptits, typotension L vahl) Hepper Asteraceae VU Cancer, numation, antioxidant L vahl) Hepper Asteraceae EN Inflammation, numation, antioxidant L valib Asteraceae EN Inflammation, numor, wound healing L acq. Zygophyllaceae EN Inflammation, numor, wound healing L acd. Astronor, wound healing EN Inflammation, numor, wound healing L acd. Astronor, wound healing EN Inflammation, numor, wound healing L acd. Astronor, wound healing EN Inflammation, numor, wound healing L acd. Astronor, wound healing EN Inflammation, numorioxitor	Table 1: Continue				
Rhamnaceae LC Wound healing, artiviral, diarrhea Apocynaceae CR Cancer, hapattis, hypotension Apocynaceae CR Cancer, cough, hypertension Apocynaceae EN Diarcer, cough, hypertension Apocynaceae EN Cancer, infammation, internation Apocynaceae EN Cancer, infammation, purgative Apocynaceae EN Cancer, infammation, purgative Apocynaceae EN Diabetes, cardiotonic, sexual drive Apocynaceae EN Diabetes, uteer, insomnia Arecaceae EN Diabetes, uteer, insomnia <td< th=""><th>Plant Species</th><th>Family</th><th>Status</th><th>Major use</th><th>Voucher number</th></td<>	Plant Species	Family	Status	Major use	Voucher number
Apocynaceae CR Cancer, hepatitis, hypotension Apocynaceae NT Diabetes, sevual drive, pains Apocynaceae NT Diabetes, sevual drive, pains Apocynaceae EN Cancer, cough, hypertension Apocynaceae EN Cancer, tumor, wound healing Areraceae EN Cancer, tumor, wound healing Arecaceae EN Diabetes, ulcer, insomnia Zygophyllaceae EN Diabetes, ulcer, insomnia Arecaceae EN Diabetes, ulcer, insomnia Simpolalisceae EN Infection, purgative, antroxidant, ulcer, insomnia	Ziziphus mauritiana Lam.	Rhamnaceae	ΓC	Wound healing, antiviral, diarrhea	UMM/FPH/RAN/003
Apocynaceae NT Diabetes, sexual drive, pains epper Asteraceae VU Cancer, inflammation, antioxidant Boraginaceae EN Cancer, inflammation, antioxidant Boraginaceae EN Cancer, inflammation, antioxidant Boraginaceae EN Cancer, tumor, wound healing Mytraceae EN Inflammation, introvidant Zygophyllaceae EN Diabetes, ulcer, insomnia Arecaceae EN Diabetes, ulcer, insomia Arecaceae EN Diabetes, ulcer, unor, wound healing Arecaceae EN Diabetes, ulcer, unor, unor, ulcer, ulcer Arecaceae </td <td>Cynanchum acutum L.</td> <td>Apocynaceae</td> <td>CR</td> <td>Cancer, hepatitis, hypotension</td> <td>UMM/FPH/APN/010</td>	Cynanchum acutum L.	Apocynaceae	CR	Cancer, hepatitis, hypotension	UMM/FPH/APN/010
Epper Asteraceae VU Cancer, cough, hypertension Boraginaceae EN Cancer, inflammation, antioxidant Myrtaceae EN Inflammation, natioxidant Myrtaceae EN Inflammation, natioxidant Myrtaceae EN Inflammation, natioxidant Zygophyllaceae EN Inflammation, natioxidant Zygophyllaceae EN Diabetes, ulcer, hypertension Arecaceae EN Diabetes, ulcer, hypertension Myrtaceae EN Ulcer, cancer, heaptoprotective Myrtaceae LC Antioxidant, ulcer, norgative Informatory, analgesics, ulcer Myrtaceae LC Antioxidant, ulcer, norgative Informatory Bameby Fabaceae LC Antioxidant, ulcer, norgative Informatory Bameby Fabaceae LC Antioxidant, ulcer, norgative Infor	Leptadenia hastata Pers	Apocynaceae	NT	Diabetes, sexual drive, pains	UMM/FPH/APN/003
 Asteraceae EN Cancer, inflammation, antioxidant Boraginaceae EN Cancer, tumor, wound healing Myrtaceae EN Inflammation, rheumatism, purgative Zygophyllaceae EN Diabetes, ulcer, insomnia Zyspophyllaceae EN Diabetes, ulcer, insomnia Arecaceae EN Diabetes, ulcer, ingrative, antioxidant Arecaceae EN Diabetes, ulcer, ingrative Aspholelaceae EN Infection, purgative, antioxidant Myrtaceae EN Uter, cancer, hypertension Myrtaceae EN Uter, or infection, purgative, antioxidant Myrtaceae EN Uter, cancer, hypertension Myrtaceae EN Uter, anter, insortant Myrtaceae EN Uter, antioxidant, ulcer, purgative Astraceae EC Antioxidant, ulcer, purgative Antioxidant, ulcer, undotonic Traceae EC Concert, inflammaton, analgesics, ulcer Mortaceae EC Antioxidant, ulcer, purgative Antioxidant, ulcer, purgative Antioxidant, infection Curcurbiaceae EC Cancer, inflammaton, diabetes Anacritiaceae EC Cancer, inflammation, diabetes Anacritiaceae EC Cancer, inflammation, diabetes Anacritiaceae EC Cancer, inflammation, diabetes Anacritiaceae EC Cancer, seutatonic, infection Curcurbiaceae EC Cancer, inflammation, diabetes Anacritiaceae EC Cancer, seutatonic, infection Curcurbiaceae EC Cancer, inflammation 	<i>Laggera crispata</i> (Vahl.) Hepper	Asteraceae	٨U	Cancer, cough, hypertension	UMM/FPH/MEA/020
 Boraginaceae Boraginaceae Myrtaceae Myrtaceae Myrtaceae Myrtaceae Zygophyllaceae Diabetes, ulcer, insonnia Arecaceae Areca	Crepis pulchra L.	Asteraceae	EN	Cancer, inflammation, antioxidant	UMM/FPH/ASR/022
Myrtaceae EN Inflammation, rheumatism, purgative Zygophyllaceae EN Diabetes, ulcer, insomnia Zygophyllaceae EN Diabetes, cardiotonic, sexual drive Arecaceae EN Diabetes, ulcer, insomnia Arecaceae EN Diabetes, ulcer, insomnia Arecaceae EN Diabetes, ulcer, insomnia Arecaceae EN Infections, fevers, ulcer Asphodelaceae CR Infection, purgative, antioxidant Asphodelaceae EN Infection, purgative, antioxidant Infer Combretaceae LC Antioxidant, ulcer, purgative Artaceae LC Antioxidant, ulcer, purgative Artaceae LC Antioxidant, infection, cardiotonic Informatory, analgesics, ulcer Norvaugh Asteraceae Artaceae LC Antioxidant, ulcer, purgative Artaceae LC Antioxidant, infection Artaceae LC Antioxidant, infection Artaceae LC Cancer, infimmation, infection Artaceae LC Cancer, infimmation, infection Artaceae LC Cancer, infimmation, infection Artacraeae LC Cancer, infimmation, infection Artacraeae LC Diabetes, pu	Heliotropium europaeum L.	Boraginaceae	CR	Cancer, tumor, wound healing	UMM/FPH/BOG/004
a Zygophyllaceae EN Diabetes, ulcer, insomnia L Arecaceae EN Diabetes, cardiotonic, sexual drive L Arecaceae EN Diabetes, ulcer, hypertension sk. Asphodelaceae CR Infections, fevers, ulcer f Asphodelaceae CR Infections, fevers, ulcer f Asphodelaceae CR Infection, purgative, antioxidant infection Swingle EN Infection, purgative, antioxidant infection Swingle EN Infection, purgative, antioxidant infection Swingle Rutaceae LC Antioxidant, ulcer, purgative inflormatory Stenes NT Ulcer, cancer, hepatoprotective inflormatory Rutaceae LC Antioxidant, ulcer, purgative inflormatory Asteraceae LC Antioxidant, ulcer, purgative inflormatory Rutaceae LC Antioxidant, infection (Mill.) McVaugh Asteraceae CR Cancer, inflormation, diabetes Mill.) McVaugh Asteraceae LC Cancer, inflormation, diabetes Mill.) McVaugh Anacrdiaceae LC Diabetes, purgative, antioxidant Inflormation Cancer, inflormator, cardiotonic C	Eucalyptus globulus Labill.	Myrtaceae	EN	Inflammation, rheumatism, purgative	UMM/FPH/MYT/001
cq. Arecaceae LC Diabetes, cardiotonic, sexual drive L Arecaceae EN Diabetes, ulcer, hypertension sk. Asphodelaceae CR Infections, fevers, ulcer f Asphodelaceae CR Infections, fevers, ulcer f Asphodelaceae CR Infections, fevers, ulcer if Asphodelaceae CR Infection, purgative, antioxidant if Asphodelaceae CR Infection, purgative, antioxidant if Asphodelaceae CR Infection, purgative, antioxidant if Asphodelaceae NT Ulcer, rancer, hepatoprotective if Chistm) Swingle Rutaceae LC Antioxidant, ulcer, purgative if Chistm) Swingle Rutaceae LC Antioxidant, ulcer, purgative if Asteraceae LC Antioxidant, ulcer, purgative if Chistm) McVaugh Asteraceae LC Antioxidant, ulcer, purgative if Asteraceae LC Antioxidant, ulcer, purgative if Cloaerth Asteraceae LC Antioxidant, ulcer, purgative if Asteraceae LC Cancer, antitumori, hepatoprotective if Asteraceae LC Cancer, ini	Balanites aegyptiaca	Zygophyllaceae	EN	Diabetes, ulcer, insomnia	UMM/FPH/ZYO/001
L. Arecacae EN Diabetes, ulcer, hypertension sk. Asphodelaceae EN Infections, fevers, ulcer Asphodelaceae CR Infection, purgative, antioxidant Myrtaceae EN Infection, purgative, antioxidant H. Perrier Combretaceae EN Ulcer, cancer, hepatoprotective r. H. Perrier Combretaceae EN Ulcer, cancer, hepatoprotective attraceae LC Antioxidant, ulcer, purgative Astraceae LC Antioxidant, infection, cardiotonic Asteraceae LC Antioxidant, infection, cardiotonic (1.1. Gaertn. Asteraceae LC Cancer, inflammation, diabetes (Mill.) McVaugh Fabaceae LC Cancer, inflammation, diabetes (Mill.) McVaugh Fabaceae LC Cancer, inflammation, diabetes (Mill.) McVaugh Eabaceae LC Cancer, inflammation, diabetes (Mill.) McVaugh Fabaceae LC Cancer, inflammation, diabetes (Mill.) McVaugh Fabaceae LC Cancer, inflammation, diabetes (Mill.) McVaugh Asteraceae LC Diabetes, purgative, cancer, antioxidant (Cancer, hepatoprotective) (Mill.) McVaugh Asteraceae LC Diabetes, purgative, cancer, antioxidant (Cancer, hepatoprotective) (Cancer, hepatoprotective) information (Cancer, hepatoprotective, insomia	Phoenix reclinata Jacq.	Arecaceae	ΓC	Diabetes, cardiotonic, sexual drive	UMM/FPH/ARC/003
sk. Asphodelaceae CR Infections, fevers, ulcer f Asphodelaceae CR Infection, purgative, antioxidant Myrtaceae EN IT Ulcer, cancer, hepatoprotective H. Perrier Combretaceae EN IT Ulcer, cancer, hepatoprotective a (Chistm) Swingle Rutaceae LC Antioxidant, ulcer, purgative Rutaceae LC Antioxidant, ulcer, purgative Asteraceae LC Antioxidant, infection, cardiotonic fl. Gaertin Asteraceae LC Antioxidant, infection, cardiotonic a (L) Gaertin Asteraceae LC Antioxidant, infection, cardiotonic Asteraceae LC Concer, antitumor, hepatoprotective a (L) Gaertin Asteraceae LC Concer, antitumor, hepatoprotective Anacardiaceae LC Concer, inflammation, diabetes Anacardiaceae LC Concer, inflammation, diabetes fever, ulcer, dysentery, infection Duch. Cucurbitaceae LC Diabetes, purgative, cancer, antioxidant t. Amaranthaceae LC Diabetes, purgative, insomnia t. Euohorbitaceae NU Worm, cancer, sexual tonic, inflammation function, Euohorbiaceae NT Anti-inflammatory cancer, serval tonic, inflammation, fleveis, fivens	Phoenix dactylifera L.	Arecaceae	EN	Diabetes, ulcer, hypertension	UMM/FPH/ARC/002
f Asphodelaceae CR Infection, purgative, antioxidant) Skeels Myrtaceae EN Infertion, purgative, antioxidant) Skeels Myrtaceae EN Inflammatory, analgesics, ulcer H. Perrier Combretaceae EN Ulcer, cancer, hepatoprotective ci Chistm.) Swingle Rutaceae LC Antioxidant, ulcer, purgative and Chistm.) Swingle Rutaceae LC Antioxidant, ulcer, purgative 3beck Rutaceae LC Antioxidant, infection, cardiotonic 0 H.S. Inwin & Barneby Fabaceae LC Antioxidant, infection, cardiotonic 1 H.S. Inwin & Barneby Fabaceae LC Antioxidant, infection, cardiotonic 0 (L.) Gaerth. Asteraceae LC Cancer, nutimor, hepatoprotective 0 (L.) Gaerth. Asteraceae LC Cancer, inflammation, diabetes 0 (L.) Gaerth. Fabaceae LC Cancer, inflammation, diabetes 0 (L.) Gaerth. Cucurbitaceae LC Diabetes, purgative, cancer, antioxidant 0 (L.) Gaerth. Cucurbitaceae LC Diabetes, purgative, cancer, antioxidant 0 (L.) Gaerte. Cucurbitaceae LC Diabetes, purgative, cancer, antioxidant 0 (L.) Cucurbitaceae LC Diabetes, purgativ	Aleo officinalis Forssk.	Asphodelaceae	CR	Infections, fevers, ulcer	UMM/FPH/ASH/004
.) Skeels Myrtaceae EN Inflammatory, analgesics, ulcer r.H. Perrier Combretaceae NT Ulcer, cancer, hepatoprotective r.d. (Chistm.) Swingle Rutaceae LC Antioxidant, ulcer, purgative r.d. (Chistm.) Swingle Rutaceae LC Antioxidant, infection, cardiotonic r.d. (Chistm.) Swingle Rutaceae LC Antioxidant, infection, cardiotonic r.d. (L.) Gaerth. Asteraceae LC Antioxidant, infection, cardiotonic Antioxidant. Asteraceae LC Antioxidant, infection, cardiotonic (Mill.) McVaugh Fabaceae LC Cancer, antitumor, hepatoprotective (Mill.) McVaugh Fabaceae LC Cancer, inflammation, diabetes (Dill.) McVaugh Fabaceae LC Cancer, inflammation, diabetes (Dill.) McVaugh Fabaceae LC Cancer, inflammation, diabetes (Mill.) McVaugh Cancer, inflammation, diabetes LC Diabetes, purgative, cancer, antioxidant (Dich. Cucurbitaceae LC Diabetes, purgative, cancer, antioxidant Duch. Cucurbitaceae VU Worm, cancer, secual tonic, inflammation L. Amaranthaceae VU Morm, cancer, secual tonic, inflammation	Aleo vera (L.) Burm.f	Asphodelaceae	CR	Infection, purgative, antioxidant	UMM/FPH/ASH/002
H. Perrier Combretaceae NT Ulcer, cancer, hepatoprotective ici (Chistm.) Swingle Rutaceae LC Antioxidant, ulcer, purgative Dsbeck Rutaceae LC Antioxidant, infection, cardiotonic Dh.S. Irwin & Barneby Fabaceae LC Antioxidant, infection, cardiotonic OHL. Gaertn. Asteraceae LC Antioxidant, infection, cardiotonic Antio Rameby Fabaceae LC Antioxidant, infection Antio Rameby Fabaceae LC Antioxidant, infection Antio Rameby Fabaceae LC Cancer, inflammation, diabetes Anacardiaceae LC Cancer, inflammation, diabetes L Duch. Cucurbitaceae LC Diabetes, purgative, cancer, antioxidant Incl. Amaranthaceae VU Worm, cancer, sexual tonic, inflammation I. Amaranthaceae VU Worm, cancer, sexual tonic, inflammation I. Eurohorbiaceae VU Morm, cancer, sexual tonic, inflammation	Syzygium cumini (L.) Skeels	Myrtaceae	EN	Inflammatory, analgesics, ulcer	UMM/FPH/MYT/002
icit (Chistm.) Swingle Rutaceae LC Antioxidant, ulcer, purgative Dsbeck Rutaceae LC Antioxidant, infection, cardiotonic Dsbeck NT Cancer, antitumor, hepatoprotective I.H.S. Irwin & Barneby Fabaceae LC Antioxidant, infection, cardiotonic I.H.S. Irwin & Barneby Fabaceae LC Antioxidant, infection, cardiotonic I.H.S. Irwin & Barneby Fabaceae LC Cancer, antitumor, hepatoprotective Anticol Gaertn. Asteraceae LC Cancer, ungit, infection All.) McVaugh Fabaceae LC Cancer, ulcer, dysentery, infection Mill.) McVaugh Fever, ulcer, dysentery, infection Infection Mouch. Cucurbitaceae LC Diabetes, purgative, cancer, antioxidant Duch. Cucurbitaceae VU Worm, cancer, serual tonic, inflammation .L. Amaranthaceae VU Worm, cancer, serual tonic, inflammation .L. Eurohorbiaceae VU Morm, cancer, serual tonic, inflammation	Terminalia mantaly H. Perrier	Combretaceae	NT	Ulcer, cancer, hepatoprotective	UMM/FPH/COB/001
Dsbeck Rutaceae LC Antioxidant, infection, cardiotonic J.H.S. Irwin & Barneby Fabaceae NT Cancer, antitumor, hepatoprotective 7 (L.) Gaertn. Asteraceae LC Cancer, worms, fungi, infection 7 (L.) Gaertn. Asteraceae LC Cancer, inflammation, diabetes 7 (L.) Gaertn. Asteraceae LC Cancer, inflammation, diabetes 7 (L.) Guertn. Fabaceae LC Cancer, inflammation, diabetes 7 (L.) McVaugh Fabaceae LC Cancer, inflammation, diabetes 7 (L.) McVaugh Cancer, inflammation, diabetes LC 7 (L.) McVaugh Cancer, ulcer, dysentery, infection L 7 (L.) McVaugh Cancer, ulcer, insomnia L 7 (L.) McVaugh LC Diabetes, purgative, cancer, antioxidant 7 (L.) McVaugh VU Worm, cancer, sexual tonic, inflammation 1. Euchorbiaceae VU Anti-inflammation	<i>Citrus × aurantiifolia</i> (Chistm.) Swingle	Rutaceae	ГC	Antioxidant, ulcer, purgative	UMM/FPH/RUT/005
J. H.S. Irwin & Barneby Fabaceae NT Cancer, antitumor, hepatoprotective a (L.) Gaertn. Asteraceae LC Cancer, worms, fungi, infection a (L.) Gaertn. Asteraceae LC Cancer, worms, fungi, infection (Mill.) McVaugh Fabaceae LC Cancer, inflammation, diabetes (Mill.) McVaugh Fabaceae LC Cancer, inflammation, diabetes (Mill.) McVaugh Fabaceae LC Cancer, ulcer, dysentery, infection Duch. Cucurbitaceae LC Diabetes, purgative, cancer, antioxidant Duch. Cucurbitaceae VU Worm, cancer, sexual tonic, inflammation I. Eurohorbiaceae NT Anti-inflammatory. cancer, worm, infection. fevers	Citrus × limon (L.) Osbeck	Rutaceae	ГC	Antioxidant, infection, cardiotonic	UMM/FPH/RUT/001
a (L.) Gaertn. Asteraceae LC Cancer, worms, fungi, infection (Mill.) McVaugh Fabaceae CR Cancer, inflammation, diabetes (Mill.) McVaugh Fabaceae CR Cancer, inflammation, diabetes Anacardiaceae LC Fever, ulcer, dysentery, infection Duch. Cucurbitaceae LC Diabetes, purgative, cancer, antioxidant Duch. Cucurbitaceae CR Cancer, hepatoprotective, insomnia I. Amaranthaceae VU Worm, cancer, sexual tonic, inflammation I. Eurohorbiaceae NT Anti-inflammatory. cancer, worm, infection, fevers	<i>Senna siamea</i> (Lam.) H.S. Irwin & Barneby	Fabaceae	NT	Cancer, antitumor, hepatoprotective	UMM/FPH/FAA/023
(Mill.) McVaugh Fabaceae CR Cancer, inflammation, diabetes Anacardiaceae LC Fever, ulcer, dysentery, infection Duch. Cucurbitaceae LC Diabetes, purgative, cancer, antioxidant Duch. Cucurbitaceae LC Diabetes, purgative, cancer, antioxidant In L. Amaranthaceae VU Worm, cancer, sexual tonic, inflammation I. Eurohorbiaceae NI Anti-inflammatory. cancer, worm, infection, fevers	Synedrella nodiflora (L.) Gaertn.	Asteraceae	ΓC	Cancer, worms, fungi, infection	UMM/FPH/ASR/022
Anacardiaceae LC Fever, ulcer, dysentery, infection Duch. Cucurbitaceae LC Diabetes, purgative, cancer, antioxidant ina L. Cucurbitaceae CR Cancer, hepatoprotective, insomnia r.L. Amaranthaceae VU Worm, cancer, sexual tonic, inflammation	<i>Sesbania herbacea</i> (Mill.) McVaugh	Fabaceae	CR	Cancer, inflammation, diabetes	UMM/FPH/FAA/024
. Cucurbitaceae LC Diabetes, purgative, cancer, antioxidant LC Cancer, hepatoprotective, insomnia Amaranthaceae VU Worm, cancer, sexual tonic, inflammation Euchorbiaceae NT Anti-inflammatory. cancer, worm, infection, fevers 1	Mangifera indica L.	Anacardiaceae	ГC	Fever, ulcer, dysentery, infection	UMM/FPH/ANC/001
CR Cancer, hepatoprotective, insomnia Amaranthaceae VU Worm, cancer, sexual tonic, inflammation Euchorbiaceae NT Anti-inflammatory. cancer. worm. infection. fevers	<i>Cucurbita maxima</i> Duch.	Cucurbitaceae	ГC	Diabetes, purgative, cancer, antioxidant	UMM/FPH/CUB/003
Amaranthaceae VU Worm, cancer, sexual tonic, inflammation Euphorbiaceae NT Anti-inflammatory. cancer. worm. infection. fevers	Momordica balsamina L.	Cucurbitaceae	CR	Cancer, hepatoprotective, insomnia	UMM/FPH/CUB/001
Euchorbiaceae NT Anti-inflammatory cancer worm infection fevers	Achyranthes aspera L.	Amaranthaceae	٨U	Worm, cancer, sexual tonic, inflammation	UMM/FPH/ASH/004
	Jatropha curcas L.	Euphorbiaceae	NT	Anti-inflammatory, cancer, worm, infection, fevers	UMM/FPH/EUB/004

Table 1: Continue				
Plant Species	Family	Status	Major use	Voucher number
Euphorbia hirta L.	Euphorbiaceae	٨U	Cancer, antiviral, asthma, rashes, infections	UMM/FPH/EUB/001
Calotropis procera Aiton	Apocynaceae	ГC	Ring worm, kidney problem, rashes	UMM/FPH/APN/002
Acacia nilotica (L.) Wild.	Fabaceae	NT	Cancer, inflammation, purgative, ulcer, diabetes	UMM/FPH/FAA/003
Adansonia digitata L.	Malvaceae	νυ	Ulcer, fever, worm, cholesterol reduction	UMM/FPH/MAV/001
Sterculia setigera Del.	Malvaceae	CR	Inflammation, cancer, antioxidant	UMM/FPH/MAV/008
Bougainvillea spectabilis Willd.	Nyctaginaceae	Ν	Hepatoprotective, fever, cancer	UMM/FPH/NYG/001
Bidens pilosa L.	Asteraceae	FC	Worms, cancer, cholesterol	UMM/FPH/ASR/006
Tecoma stans (L.) Juss. ex Kunth	Bignoniaceae	CR	Cancer, antioxidant, analgesics	UMM/FPH/BIN/003
Bauhinia reticulata DC.	Fabaceae	NT	Cancer, inflammation, pains	UMM/FPH/FAA/022
Morus indica L.	Moraceae	CR	Cancer, ulcer, aphroditic	UMM/FPH/MOA/011
Solanum americanum Mill.	Solanaceae	CR	Inflammation, antioxidant, immune boast	UMM/FPH/SON/003
Cnidoscolus chayamansa McVaugh	Euphorbiaceae	CR	Cancer, antioxidant, blood boast, inflammation, fevers	UMM/FPH/EUB/003
Datura innoxia Mill.	Solanaceae	FC	Cancer, anxiolytic, pains	UMM/FPH/SON/001
Ricinus communis L.	Euphorbiaceae	٨U	Cancer, inflammation, purgative, fevers	UMM/FPH/EUB/024
Cassia fistula L.	Fabaceae	νυ	Inflammation, cancer, purgative	UMM/FPH/FAA/007
Faidherbia albida (Delile) A. Chev.	Fabaceae	ΓC	Cancer, purgative, inflammation, fever, toothache	UMM/FPH/FAA/015
Hibiscus sabdariffa L.	Malvaceae	NT	Hypertension, cardiac stimulant, immune boost	UMM/FPH/MAV/002
<i>Crotalaria pallida</i> Aiton	Fabaceae	ГC	Immune boost, pains, fevers	UMM/FPH/FAA/025
Pongamia pinnata (L.) Pierre	Fabaceae	CR	Cancer, wound healing, pains	UMM/FPH/FAA/026
Helianthus annuus L.	Asteraceae	٨U	Cancer, cholesterol, worms	UMM/FPH/ASR/018
<i>Ailanthus altissima</i> (Mill.) Swingle	Simaroubaceae	CR	Hypertension, antidiabetic, pains, cancer	UMM/FPH/SIB/001
Corchorus olitorius L.	Malvaceae	ГC	Hypertension, inflammation, aphroditic	UMM/FPH/MAV/031
Indigofera tinctoria L.	Fabaceae	٨U	Cancer, diabetes, hepatoprotective	UMM/FPH/FAA/034
Piliostigma thonningii (Schum.) Milne-Redh	Fabaceae	NT	Cancer, tumor, diabetes	UMM/FPH/FAA/030
Cryptostegia madagascariensis Bojer ex Dence	Apocynaceae	CR	Cancer, ulcer, pains, sperm boosting	UMM/FPH/APN/001
Mesosphaerum suaveolens (L.) Kuntze	Lamiaceae	EN	Cancer, antipyretic, ulcer, diarrhea	UMM/FPH/LAA/015
LC: Least concern, NT: Near threatened, VU: Vulnerable, EN: Endangered and CR: Critically endangered	ole, EN: Endangered and CR: Critic	ally endangered		

Plant species	RFO (%)	UV	ICF	FL (%)	Major ailments treated
Heliotropium europaeum	8.2	0.75	0.85	65	Anticancer, antidiabetic, antimalarial
Azadirachta indica	7.5	0.68	0.80	55	Antimalarial, antipyretic, antibacterial
Ziziphus lotus	6.4	0.55	0.78	60	Anticancer, antidiabetic, hepatoprotective
Detarium microcarpum	18.04	0.88	0.98	84	Anticancer, antihypertensive
Ziziphus mauritiana	4.8	0.48	0.70	50	Antidiabetic, liver injuries, anti-inflammatory
Annona senegalensis	4.5	0.60	0.82	68	Antimicrobial, wound healing
Euphorbia hirta	4.2	0.45	0.65	40	Antimalarial, hepatoprotective
Pongamia pinnata	3.8	0.52	0.77	58	Anticancer, inflammation, immune booster
Khaya senegalensis	3.2	0.42	0.60	45	Antimalarial, hepatoprotective, antipyretic
Indigofera tinctoria	2.9	0.37	0.73	52	Anticancer, antidiabetic

RFO: Relative frequency of occurrence, UV: Use value, ICF: Informant consensus factor and FL: Fidelity level

DISCUSSION

The results reveal that the Fabaceae family is the most prominent, representing 54.12% of the documented species. This finding corroborated previous research indicating that Fabaceae plants are rich in phytochemicals, which are essential for various medicinal applications⁸. The diversity within this family, including species like *Ziziphus lotus* and *Detarium microcarpum*, underlines their importance not only in traditional medicine but also in potential pharmaceutical development.

The survey's findings emphasize the predominance of herbs over trees and shrubs, suggesting that local communities favor species that are easily accessible and can be cultivated without extensive resources⁹. The identification of leaf decoction as the primary method of preparation underscores traditional practices rooted in the community's cultural heritage. This method's popularity reflects a blend of convenience and effectiveness, allowing for the easy extraction of active compounds from plant materials¹⁰. In terms of medicinal uses, the study highlights that anticancer and antimalarial plants are most frequently cited, indicating a pressing need for effective treatments against these prevalent health issues in Nigeria¹¹. The high incidence of cancer and malaria underscores the relevance of the survey findings in addressing public health challenges¹². Moreover, the diversity of reported medicinal uses, including antidiabetic, anti-inflammatory and hepatoprotective properties, suggests that the local flora could serve as a valuable resource for drug discovery.

The assessment of the conservation status of the plants reveals alarming trends, particularly regarding endangered species like *Detarium microcarpum*. The overharvesting of these plants, coupled with habitat destruction due to urbanization and agricultural expansion, poses a serious threat to their survival¹³. The presence of endangered species within the community's medicinal repertoire highlights the urgent need for sustainable practices and conservation efforts. Furthermore, the informant consensus factor (ICF) and fidelity level (FL) scores demonstrate a high level of agreement among informants regarding the therapeutic uses of specific plants⁹. This consensus is crucial as it validates the efficacy of these plants in traditional medicine and emphasizes the importance of preserving indigenous knowledge⁶. It also points to the potential for collaborative research that integrates traditional practices with scientific exploration, providing a holistic approach to medicinal plant studies¹⁴.

Finally, the ethnobotanical survey conducted at the University of Maiduguri underscores the rich diversity and cultural significance of medicinal plants within the university community. The predominance of the Fabaceae family- A group known for its numerous species with valuable medicinal properties-illustrates not only the variety of available resources but also the deep-rooted traditional practices that involve these plants¹⁵. The survey reveals a wide array of medicinal uses, ranging from treatments for common ailments to more complex therapeutic applications, demonstrating how integral these plants are to the health and well-being of the community. Furthermore, the reliance on traditional preparation methods reflects an ancestral knowledge system that has been passed down through generations, indicating a profound

connection between the community and its natural environment. Such practices are often rooted in cultural beliefs and local customs, emphasizing the importance of preserving this knowledge as a vital aspect of cultural heritage¹⁶. However, the identification of endangered species within the study highlights a critical concern for biodiversity and sustainability. The threats posed by habitat loss- due to urbanization, agricultural expansion and climate change and the practice of overharvesting for medicinal use threaten not only the survival of these species but also the traditional health practices that rely on them. This situation necessitates urgent conservation action to protect these plants and their habitats. Conservation efforts should focus on raising awareness about the importance of these medicinal plants and promoting sustainable harvesting practices⁶. Additionally, integrating the knowledge from the community with scientific research can lead to the formulation of effective conservation strategies. Engaging local community members in conservation initiatives can foster stewardship over their natural resources, ensuring both the preservation of biodiversity and the continuation of traditional medicinal practices for future generations¹⁶. Thus, the survey not only serves as a documentation of existing practices but also

CONCLUSION

This study documents valuable plant resources and calls for sustainable practices to balance the demand for medicinal plants with biodiversity preservation. It highlights the importance of integrating traditional knowledge with scientific research to foster innovative healthcare solutions. Further research is necessary to explore the phytochemical properties and therapeutic potentials of these plants. Collaborations among ethnobotanists, pharmacologists and local healers can lead to new drug development and improved bioprospecting efforts. Establishing a centralized database of medicinal plants on campus-detailing their uses, conservation status and potential threats-would be beneficial for future research and conservation. By implementing these recommendations, the University of Maiduguri and its communities can promote sustainable use and conservation of medicinal plants, contributing to biodiversity conservation and enhancing local health and well-being for a sustainable future.

SIGNIFICANCE STATEMENT

The ethnobotanical survey on medicinal plants at the University of Maiduguri, Nigeria, serves multiple purposes. It documents and preserves indigenous knowledge on plant-based treatments, crucial to local healthcare practices and culture. The study provides insights into plants with potential pharmacological benefits, possibly leading to new drug discoveries for global health challenges. It also underscores the importance of biodiversity conservation by showcasing the medicinal value of local flora and the need to protect these resources. This research fosters collaboration among researchers, traditional practitioners and policymakers, enhancing public health approaches and laying the foundation for future studies on plant-based medicine in areas with limited healthcare resources.

ACKNOWLEDGMENTS

The authors are grateful to the University of Maiduguri Management and University of Maiduguri Campus community and the 500 L (B. Pharm students 2024) for every assistance given in this study.

REFERENCES

- 1. Armansyah, T., T.N. Siregar, Suhartono and A. Sutriana, 2022. Phytochemicals, characterization and antimicrobial tests of red betel leaves on three solvent fractions as candidates for endometritis phytotherapy in Aceh Cattle, Indonesia. Biodiversitas J. Biol. Diversity, 23: 2111-2117.
- Oborirhovo, O., A.A. Anigboro, O.J. Avwioroko, O. Akeghware, B.J. Okafor, F.O. Ovowa and N.J. Tonukari, 2023. GC-MS characterized bioactive constituents and antioxidant capacities of aqueous and ethanolic leaf extracts of *Rauvolfia vomitoria*: A comparative study. Niger. J. Sci. Environ., 2: 479-499.

- Murtala, A.A. and A.J. Akindele, 2020. Anxiolytic- and antidepressant-like activities of hydroethanol leaf extract of *Newbouldia laevis* (P.Beauv.) Seem. (Bignoniaceae) in mice. J. Ethnopharmacol., Vol. 249. 10.1016/j.jep.2019.112420.
- 4. Abd El-Ghani, M.M., 2016. Traditional medicinal plants of Nigeria: An overview. Agric. Biol. J. North Am., 7: 220-247.
- 5. Atawodi, S.E.O., O.D. Olowoniyi and M.A. Daikwo, 2014. Ethnobotanical survey of some plants used for the management of hypertension in the igala speaking area of Kogi State, Nigeria. Annu. Res. Rev. Biol., 4: 4535-4543.
- 6. Hassan, I.M., A. Shehu, A.U. Zezi, M.G. Magaji and J. Ya'u, 2020. Ethnobotanical survey of medicinal plants commonly used in snakebites in North Western Nigeria. J. Med. Plants Res., 14: 468-474.
- 7. Shrestha, P.M. and S.S. Dhillion, 2003. Medicinal plant diversity and use in the highlands of Dolakha District, Nepal. J. Ethnopharmacol., 86: 81-96.
- 8. Nondo, R.S.O., D. Zofou, M.J. Moshi, P. Erasto and S. Wanji *et al.*, 2015. Ethnobotanical survey and *in vitro* antiplasmodial activity of medicinal plants used to treat malaria in Kagera and Lindi Regions, Tanzania. J. Med. Plants Res., 9: 179-192.
- 9. Yemane, B., G. Medhanie and K.S. Reddy, 2017. Survey of some common medicinal plants used in Eritrean folk medicine. Am. J. Ethnomed., Vol. 14.
- Odebunmi, C.A., T.L. Adetunji, A.E. Adetunji, A. Olatunde and O.E. Oluwole *et al.*, 2022. Ethnobotanical survey of medicinal plants used in the treatment of COVID-19 and related respiratory infections in Ogbomosho South and North Local Government Areas, Oyo State, Nigeria. Plants, Vol. 11. 10.3390/plants11192667.
- Bencheikh, N., A. Elbouzidi, L. Kharchoufa, H. Ouassou and I.A. Merrouni *et al.*, 2021. Inventory of medicinal plants used traditionally to manage kidney diseases in North-Eastern Morocco: Ethnobotanical fieldwork and pharmacological evidence. Plants, Vol. 10. 10.3390/plants10091966.
- 12. Koubi, Y., H. Hajji, Y. Moukhliss, K. El Khatabi and Y. El Masaoudy *et al.*, 2022. *In silico* studies of 1,4-disubstituted 1,2,3-triazole with amide functionality antimicrobial evaluation against *Escherichia coli* using 3D-QSAR, molecular docking, and ADMET properties. Moroccan J. Chem., 10: 689-702.
- 13. Dogara, A.M., 2022. Biological activity and chemical composition of *Detarium p`microcarpum* Guill. and Perr-A systematic review. Adv. Pharmacol. Pharm. Sci., Vol. 2022. 10.1155/2022/7219401.
- 14. Tamilselvan, N., T. Thirumalai, P. Shyamala and E. David, 2014. A review on some poisonous plants and their medicinal values. J. Acute Dis., 3: 85-89.
- 15. Manikandaselvi, S., V. Vadivel and P. Brindha, 2016. Review on nutraceutical potential of *Cassia* occidentalis L.-An Indian traditional medicinal and food plant. Int. J. Pharm. Sci. Rev. Res., 37: 141-146.
- 16. Rahman, I.U., R. Hart, A. Afzal, Z. Iqbal and F. Ijaz *et al.*, 2019. A new ethnobiological similarity index for the evaluation of novel use reports. Appl. Ecol. Environ. Res., 17: 2765-2777.